WELCOME! Directors Community July 19, 2022

Brightlands Chemelot Campus

Breeding ground for science and innovation in materials, chemistry and biomedical solutions

Welcome!

Agenda

- 08.00 Welcome by Astrid Verberne, Community Development Manager
- 08.05 News from campus by Bert Kip, CEO Brightlands Chemelot Campus
- 08.15 *"Company Pitch"* by Roel Huis in 't Veld, Director at Kriya Materials
- 08.30 *"What's on the innovation agenda?* by Koen Janssen, Vice President Innovation / R&D at DSM Biomedical
- 08.45 Questions & Answers
- 09.00 Networking
- 09.30 Closure



SHE Update



One in safety

chemelot.nl/bewustveilig






Siren alarm June 24th

- Fibrant Oleum (leakage 35-51 kg SO₃, during 30mins)
- Siren alarm 17:06 18:16
- Compliments for those who stayed in RDR
- > However, 7 people left the campus during siren alarm and several people walking outside and waiting for the bus!
- \succ Lack of risk awareness \rightarrow extra communication and exercises
- \succ Lack of communication to RDR's \rightarrow change crisis & communication protocols during siren alarms
- Complete evaluation will be sent in a few days to all landlords








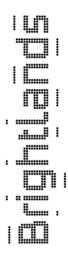
RE/ SHAPING TOMORROW'S ENERGY



Objectives 2026

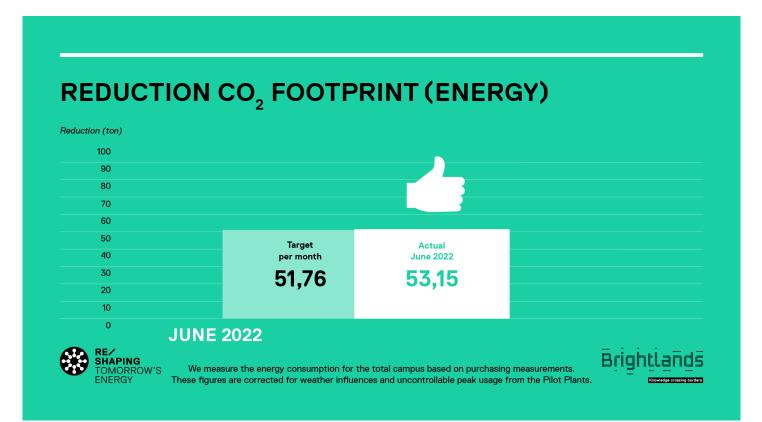



- **Energy Savings**: 50%, compared with end 2018
 - -> kpi: 4,15 KWH/M2, per month
- **CO2 Footprint reduction**: 90%, compared with end 2018
 - -> KPI: **51,76** ton/month



The results I JUNE I Reduction CO2 Footprint

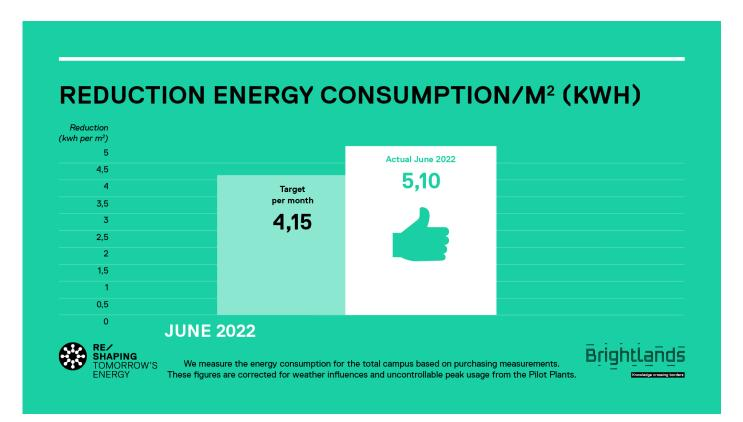
✓ The monthly updates will be shared in the campus newsletter, on the narrowcasting screens and in this Directors Community






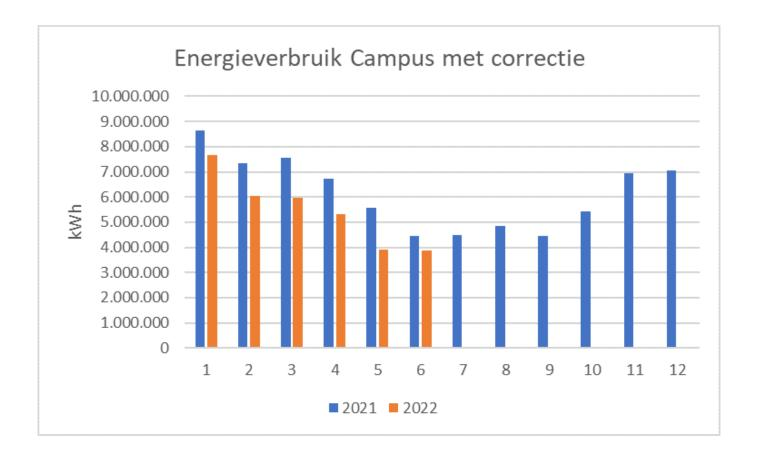
The results I JUNE I Reduction KWH/M2


✓ The monthly updates will be shared in the campus newsletter, on the narrowcasting screens and in this Directors Community





Energy consumption 2021 vs 2022





Online Question Time!

Do you have questions for the campus on the "Re-sharping tomorrow's energy"-project? You can ask them **live online** to Bert Kip, CEO, and Hugo Hendriks, COO, on:

November 18 14:00h – 15:30h

You and your Center Managers will be invited for the Question Times via Outlook (eventcc@brightlands.com)



Calendar Directors Community

Thursday, September 15 08-09.30h, Auditorium Center Court






What's on the innovation agenda? Presentation by Ermo Daniels Managing Director at AMIBM



Brightlands Chemelot Campus

COOLBROOK[®]

Company Pitch by Harri Johannesdahl Chief Executive Officer at Coolbrook



REDUCTION ENERGY CONSUMPTION/M² (KWH)

Reduction (kwh per m²) 5	
4,5	
4	Target
3,5	per month
3	4,15
2,5	
2	
1,5	
1	
0,5	

JULY 2022



0

We measure the energy consumption for the total campus based on purchasing measurements. These figures are corrected for weather influences and uncontrollable peak usage from the Pilot Plants.







REDUCTION CO₂ FOOTPRINT (ENERGY)

Reduction (ton)

		100
		90
		80
		70
		60
Target per month 51,76		50
		40
		30
		20
		10
		0

JULY 2022



We measure the energy consumption for the total campus based on purchasing measurements. These figures are corrected for weather influences and uncontrollable peak usage from the Pilot Plants.

Actual July 2022 71,33



